





Optional accessories

Z9410X1 Stainless Steel roaster with glas lidZ9415X1 Steaming Rack for Stainless Steel roaste

Z9416X2 Griddle Plate
Z9417X2 Teppan Yaki (large)
Z9442X0 Set of 3 pots and 1 pan

FlexInduction hob with TouchControl.

- $\sqrt{}$ Induction With induction cooking, the heat is generated directly in the cookware for precise cooking that stops when power is off.
- $\sqrt{\mbox{ FlexInduction}}$ The FlexZone lets you place your pots and pans anywhere you want and heats them exactly where they stand.
- $\sqrt{}$ Touch Control is a highly convenient way to control the hob. One touch is enough. A timer is also included.

Features

Technical Data

Product name/family: Cooking zone ceramic

Construction type : Built-in Energy input : Electric

Total number of positions that can be used at the same time : 5 Required niche size for installation (HxWxD) : $51 \times 750-750 \times 10^{-2}$

490-500

Width of the product (mm): 802

Dimensions of the product (mm) : $51 \times 802 \times 522$

Dimensions of the packed product (HxWxD) (mm) : $126 \times 953 \times 603$

Net weight (kg): 16.703 Gross weight (kg): 18.0 Residual heat indicator: Separate Location of control panel: Hob front Basic surface material: Ceramic

Color of surface : Black

Approval certificates : AENOR, CE Length of electrical supply cord (cm) : 110

EAN code: 4242004195788

Electrical connection rating (W): 7400

Voltage (V) : 220-240 Frequency (Hz) : 60; 50



N 70, Induction hob, 80 cm, Black T58FD20X0

Features

Control

• Touch control

Flexibility

- Flex Induction
- 5 zone induction hob
- •

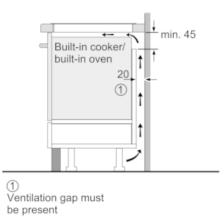
Special features

- Boost setting for all zones
- Variable 17-stage power settings for each zone
- Digital display of cooking levels
- 2 stage residual heat indicators
- Timer with automatic shut off for all zones LED timer for each zone with switch off function and acoustic signal
- ReStart function
- Automatic pan recognition
 4.6kW power output (20A); current management options for 16A,
 13A or 10A connection
 Safety cut out facility
 Control panel lock
 Control panel suspension
- Keep warm function
- Energy consumption display

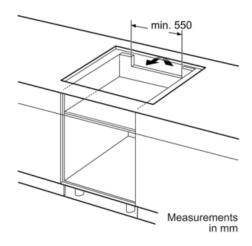
Technical information

- \bullet Cooking zones: 1 x Ø 180 mm, 1.8 KW (max. Power levels 3.1 KW) Induction; 1 x Ø 145 mm, 1.4 KW (max. Power levels 2.2 KW) Induction; 1 x Ø 240 mm, 2.2 KW (max. Power levels 3.7 KW) Induction; 1 x Ø 400 mmx210 mm, 3.3 KW (max. Power levels 3.7 KW) Induction or 2 x Ø 200 mm, 2.2 KW (max. Power levels 3.7 KW) Induction
- Measurement: (H/B/T) 51 x 802 x 522 mm
- Installation dimensions: (ID/W/D) 51 mm x 750 mm x 490 mm
- 80 cm width
- Length wire connection: 110 cm
- Main switch
- Min. worktop thickness: 30 mm
- Output 7400 W
- Cable included in packaging

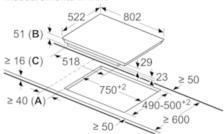
Dimensioned drawings



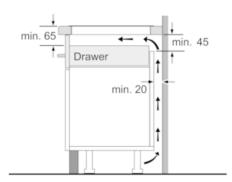
All measurements in mm



measurements in mm



- A: Minimum distance from the hob cut-out to the wall.
 B: Recessed depth
 C: With fitted oven underneath min. 30, possibly more; see space requirements for the oven.



Measurements in mm